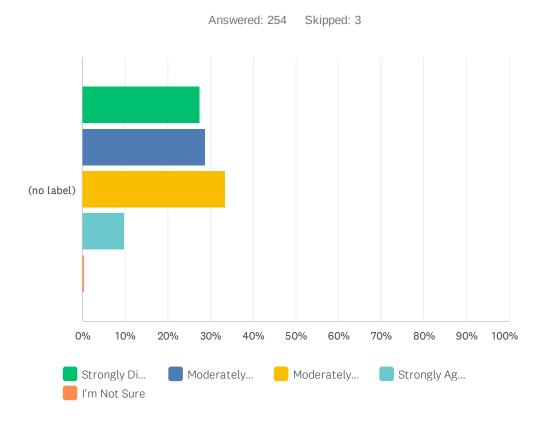
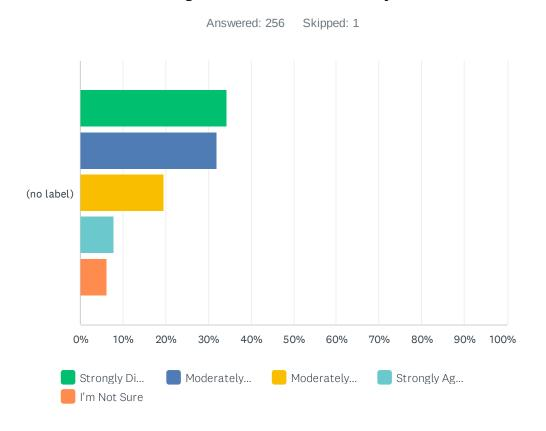
Q1 I am satisfied with my overall compensation.



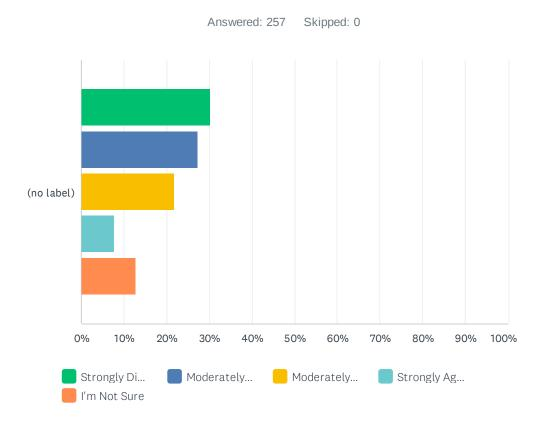
	STRONGLY DISAGREE	MODERATELY DISAGREE	MODERATELY AGREE	STRONGLY AGREE	I'M NOT SURE	TOTAL	WEIGHTED AVERAGE
(no label)	27.56% 70	28.74% 73	33.46% 85	9.84% 25	0.39% 1	254	2.26

Q2 My compensation is appropriate compared with others in my field and stage of career nationally.



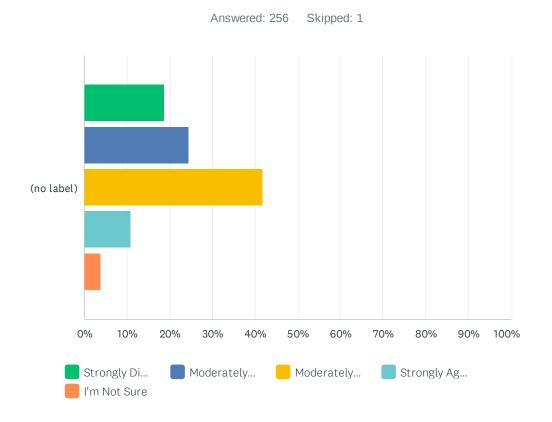
	STRONGLY DISAGREE	MODERATELY DISAGREE	MODERATELY AGREE	STRONGLY AGREE	I'M NOT SURE	TOTAL	WEIGHTED AVERAGE
(no	34.38%	32.03%	19.53%	7.81%	6.25%		
label)	88	82	50	20	16	256	2.01

Q3 Considering my performance and years of service, my compensation is appropriate compared with others hired before or after me at CSN.



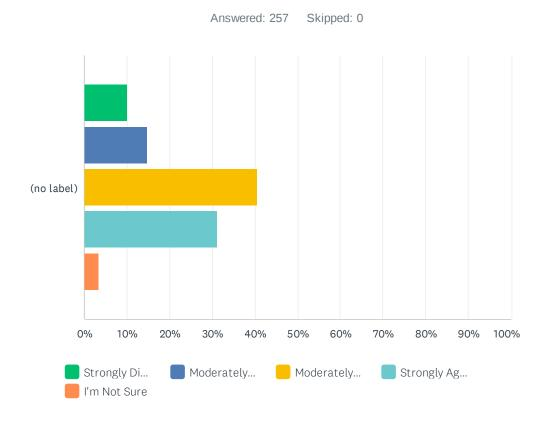
	STRONGLY DISAGREE	MODERATELY DISAGREE	MODERATELY AGREE	STRONGLY AGREE	I'M NOT SURE	TOTAL	WEIGHTED AVERAGE
(no	30.35%	27.24%	21.79%	7.78%	12.84%	057	0.00
label)	78	70	56	20	33	257	2.08

Q4 I am satisfied with my employee health care benefits.



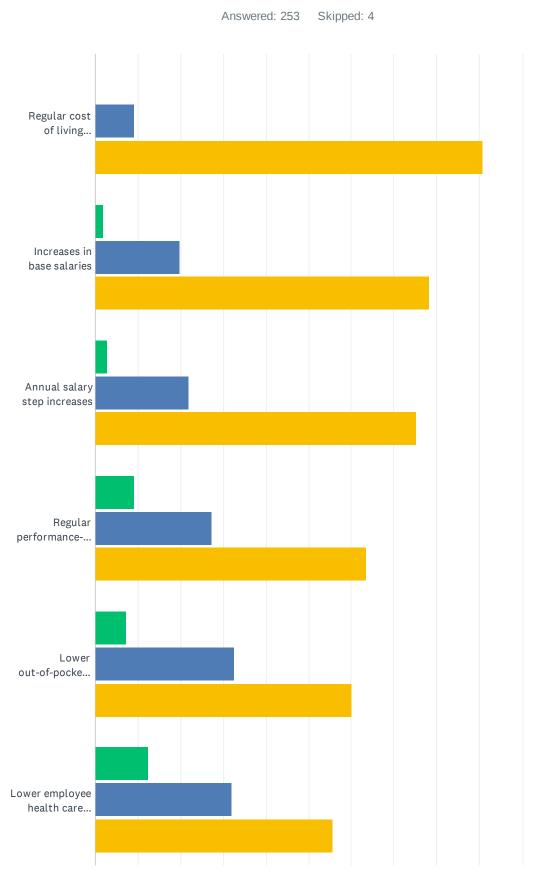
	STRONGLY DISAGREE	MODERATELY DISAGREE	MODERATELY AGREE	STRONGLY AGREE	I'M NOT SURE	TOTAL	WEIGHTED AVERAGE
(no label)	18.75% 48	24.61% 63	41.80% 107	10.94% 28	3.91% 10	256	2.47

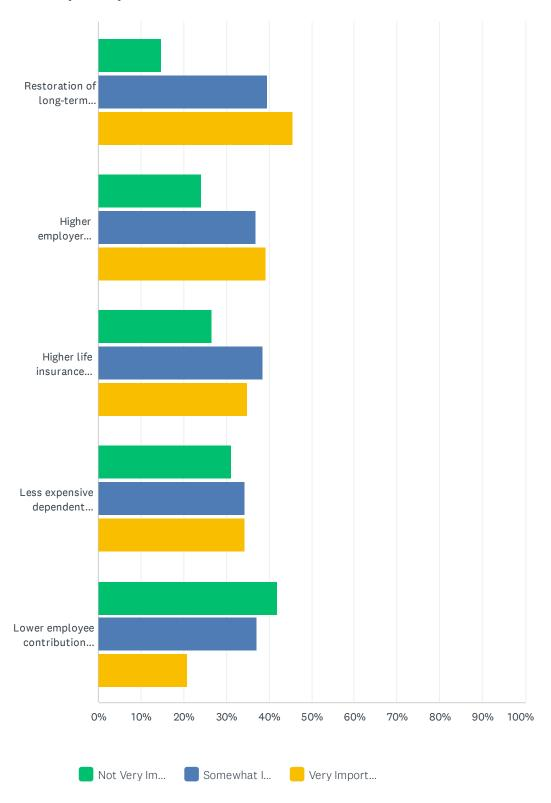
Q5 I am satisfied with my employee retirement plan benefits.



	STRONGLY DISAGREE	MODERATELY DISAGREE	MODERATELY AGREE	STRONGLY AGREE	I'M NOT SURE	TOTAL	WEIGHTED AVERAGE
(no	10.12%	14.79%	40.47%	31.13%	3.50%		
label)	26	38	104	80	9	257	2.96

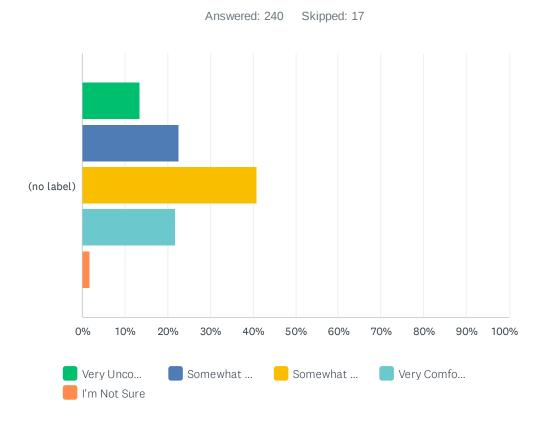
Q6 Please rate the following changes to compensation and benefits by how important they are for NFA to advocate for:





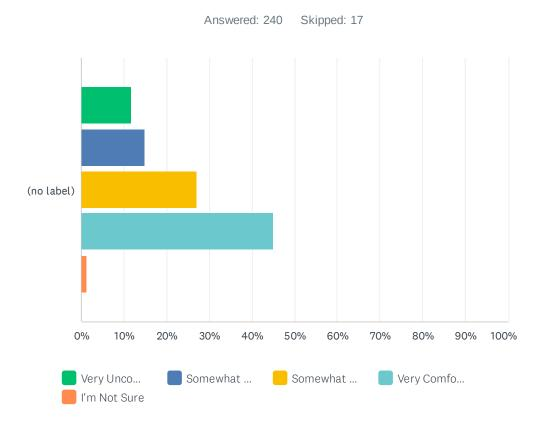
	NOT VERY IMPORTANT	SOMEWHAT IMPORTANT	VERY IMPORTANT	TOTAL	WEIGHTED AVERAGE
Regular cost of living adjustments	0.00%	9.09% 23	90.91% 230	253	2.91
Increases in base salaries	1.98% 5	19.84% 50	78.17% 197	252	2.76
Annual salary step increases	2.79% 7	21.91% 55	75.30% 189	251	2.73
Regular performance-based merit increases	9.09% 23	27.27% 69	63.64% 161	253	2.55
Lower out-of-pocket health care expenses	7.17% 18	32.67% 82	60.16% 151	251	2.53
Lower employee health care insurance premiums	12.40% 31	32.00% 80	55.60% 139	250	2.43
Restoration of long-term disability insurance	14.68% 37	39.68% 100	45.63% 115	252	2.31
Higher employer contribution to retirement plan	24.00% 60	36.80% 92	39.20% 98	250	2.15
Higher life insurance benefit	26.59% 67	38.49% 97	34.92% 88	252	2.08
Less expensive dependent health care coverage	31.20% 78	34.40% 86	34.40% 86	250	2.03
Lower employee contribution to retirement plan	42.00% 105	37.20% 93	20.80% 52	250	1.79

Q16 How comfortable are you with the overall campus climate?



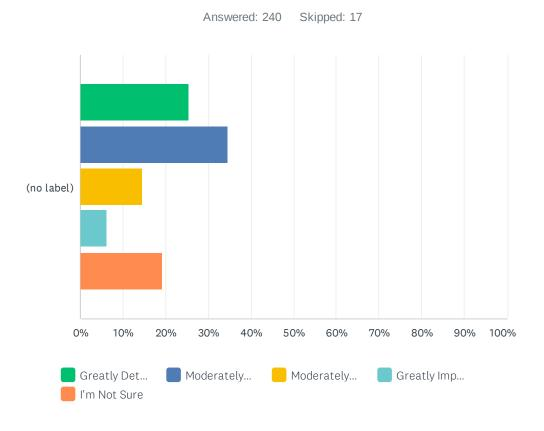
_	/ERY JNCOMFORTABLE	SOMEWHAT UNCOMFORTABLE	SOMEWHAT COMFORTABLE	VERY COMFORTABLE	I'M NOT SURE	TOTAL	WEIGHTED AVERAGE
(no	13.33%	22.50%	40.83%	21.67%	1.67%		
label)	32	54	98	52	4	240	2.72

Q17 How comfortable are you with the climate in your department/program?



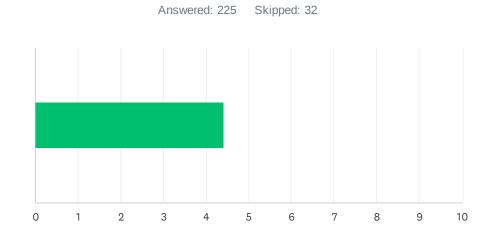
	VERY UNCOMFORTABLE	SOMEWHAT UNCOMFORTABLE	SOMEWHAT COMFORTABLE	VERY COMFORTABLE	I'M NOT SURE	TOTAL	WEIGHTED AVERAGE
(no label)	11.67% 28	15.00% 36	27.08% 65	45.00% 108	1.25% 3	240	3.07

Q18 Comparing the past 2 years with prior years, how has the overall campus climate changed?



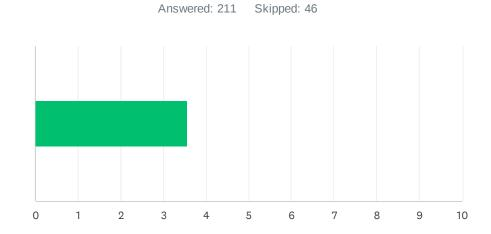
	GREATLY DETERIORATED	MODERATELY DETERIORATED	MODERATELY IMPROVED	GREATLY IMPROVED	I'M NOT SURE	TOTAL	WEIGHTED AVERAGE
(no label)	25.42% 61	34.58% 83	14.58% 35	6.25% 15	19.17% 46	240	2.02

Q19 How many faculty members do you personally know who have left CSN in the past 2 years for any reason other than normal retirement?



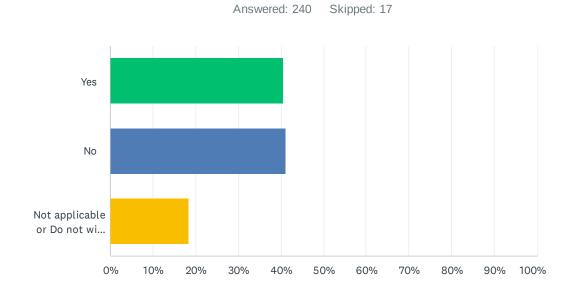
ANSWER CHOICES	AVERAGE NUMBER	TOTAL NUMBER	RESPONSES
	4	995	225
Total Respondents: 225			

Q20 How many faculty members do you personally know who have left CSN in the past 2 years because of dissatisfaction with the campus climate or disagreement with the administration?



ANSWER CHOICES	AVERAGE NUMBER	TOTAL NUMBER	RESPONSES
	4	752	211
Total Respondents: 211			

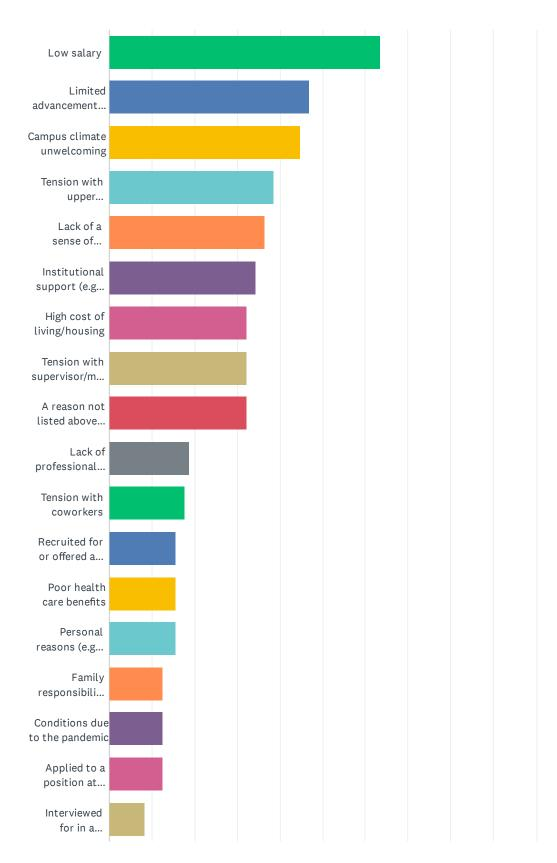
Q21 Have you seriously considered leaving CSN within the past 2 years?

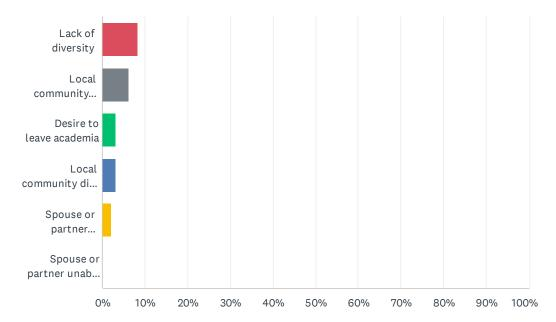


ANSWER CHOICES	RESPONSES	
Yes	40.42%	97
No	41.25%	99
Not applicable or Do not wish to answer	18.33%	44
TOTAL		240

Q22 Please indicate the reasons you considered leaving CSN (check all that apply):



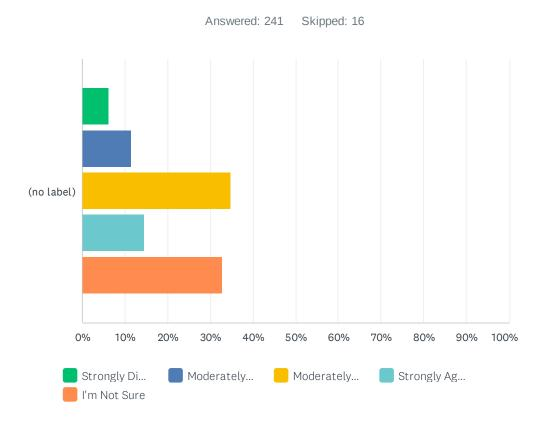




NFA-CSN Faculty Survey

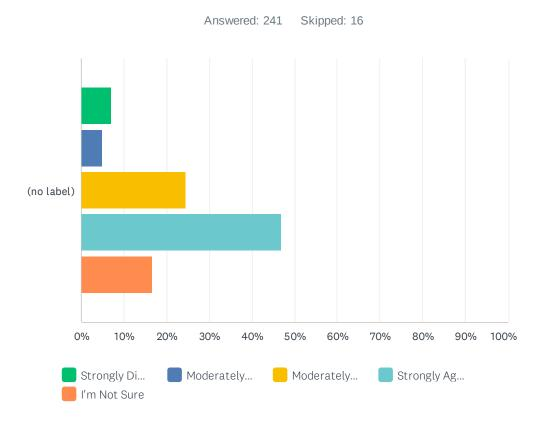
ANSWER CHOICES	RESPONSES	
Low salary	63.54%	61
Limited advancement opportunities	46.88%	45
Campus climate unwelcoming	44.79%	43
Tension with upper administration	38.54%	37
Lack of a sense of belonging	36.46%	35
Institutional support (e.g., technical support, workspace, equipment)	34.38%	33
High cost of living/housing	32.29%	31
Tension with supervisor/manager	32.29%	31
A reason not listed above (please specify):	32.29%	31
Lack of professional development opportunities	18.75%	18
Tension with coworkers	17.71%	17
Recruited for or offered a position at another academic institution	15.63%	15
Poor health care benefits	15.63%	15
Personal reasons (e.g., medical mental health, family emergencies)	15.63%	15
Family responsibilities	12.50%	12
Conditions due to the pandemic	12.50%	12
Applied to a position at another academic institution	12.50%	12
Interviewed for in a position at another academic institution	8.33%	8
Lack of diversity	8.33%	8
Local community climate not welcoming	6.25%	6
Desire to leave academia	3.13%	3
Local community did not meet my or my family's needs	3.13%	3
Spouse or partner relocated	2.08%	2
Spouse or partner unable to find suitable employment	0.00%	0
Total Respondents: 96		

Q23 The CSN administration has faithfully adhered to the NFA-CSN collective bargaining agreement for academic faculty.



	STRONGLY DISAGREE	MODERATELY DIASGREE	MODERATELY AGREE	STRONGLY AGREE	I'M NOT SURE	TOTAL	WEIGHTED AVERAGE
(no	6.22%	11.62%	34.85%	14.52%	32.78%		
label)	15	28	84	35	79	241	2.86

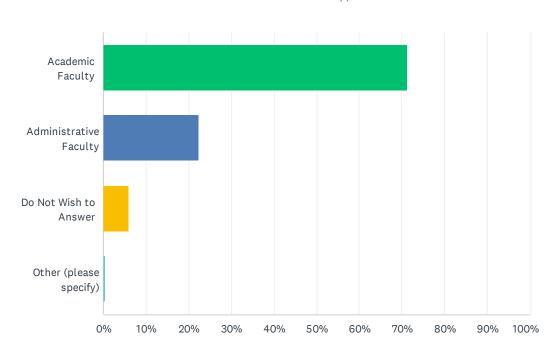
Q24 I support the formation of a collective bargaining unit of administrative faculty at CSN to negotiate for improved compensation, benefits, and other working conditions.



	STRONGLY DISAGREE	MODERATELY DISAGREE	MODERATELY AGREE	STRONGLY AGREE	I'M NOT SURE	TOTAL	WEIGHTED AVERAGE
(no	7.05%	4.98%	24.48%	46.89%	16.60%		
label)	17	12	59	113	40	241	3.33

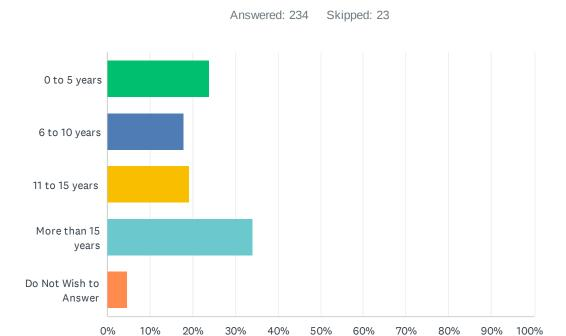
Q27 What is your current position?





ANSWER CHOICES	RESPONSES	
Academic Faculty	71.19%	168
Administrative Faculty	22.46%	53
Do Not Wish to Answer	5.93%	14
Other (please specify)	0.42%	1
TOTAL		236

Q28 How many years have you worked at CSN?



ANSWER CHOICES	RESPONSES	
0 to 5 years	23.93%	56
6 to 10 years	17.95%	42
11 to 15 years	19.23%	45
More than 15 years	34.19%	80
Do Not Wish to Answer	4.70%	11
TOTAL		234